Bell St

3,697 sq ft (343.46 sq m)
First floor self-contained, fully fitted, Grade A office suite

3,060 sq ft (284.28 sq m) Ground floor suite

Total 6,757 sq ft (627.74 sq m)

Maidenhead SL6 1BU









Ready to occupy fully fitted suite

6 Bell Street is a modern, self-contained office building of Grade A accommodation over three floors. The property was comprehensively refurbished in 2015 and the reception is to be updated again. The first floor suite is available immediately benefiting from the previous tenant's fit-out.

The ground floor with Cat A finish will be available from mid-February 2023.









RAISED FLOORS





15 CAR PARKING SPACES

















Accommodation

Self-contained, fully fitted, Grade A office suite

The suite includes 2 meeting rooms, a large kitchen/breakout area, and it is workstation ready.

3,697 sq ft (343.46 sq m)

Rent

POA

Rates payable

£8.38 per sq ft

Rateable value

£60,500

Service charge

£9.72 per sq ft

Terms

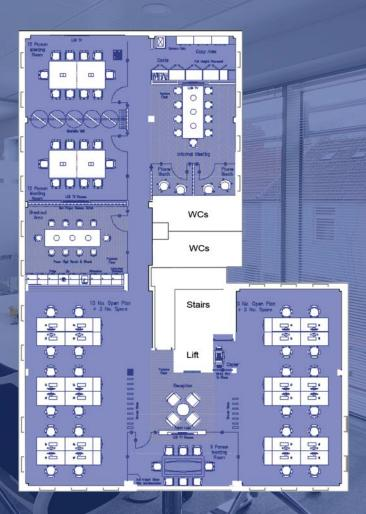
Available on a new effective full repairing and insuring lease for a term to be agreed.

Legal costs

Each party will be responsible for paying their own legal fees.

VAT

We understand that this property is elected for VAT. All figures quoted are exclusive of VAT.




First floor plan showing fitted office configuration



Ground floor plan 3,060 sq ft (284.28 sq m)

For indicative purposes only. Not to scale.











Premier Inn



Part of Nicholson Quarter development (CGI)

David Lloyd Health Club

Coppa Club

Boulter's Lock

Be well-connected

6 Bell Street is centrally located opposite Maidenhead Crossrail Station which has quick links into London Paddington. The Crossrail (Elizabeth Line) which will reduce journey times into the West End providing journey times to Bond Street in 41 minutes.

Maidenhead has excellent transport communication links, less than ten minutes to the M4 motorward (J8/9) and close to the M40 and M25. Located in the Thames Valley with several other key towns in close proximity such as Reading, Bracknell and High Wycombe all within 15 miles.



Road	miles
M4 (junction 8/9)	2
M40 (junction 4)	8
M25 (junction 15)	10
Central London	25
Heathrow Airport	15
Luton Airport	42
Gatwick Airport	50

Rail	mins (fastest)
Reading (GWR)	15
London Paddington (GWR)	18
Heathrow Airport	32



Mark Harris

01628 367439 | 07598 450586 mark@pagehardyharris.co.uk

Sophie Holmes

01628 439006 | 07763 565056 sophie@pagehardyharris.co.uk



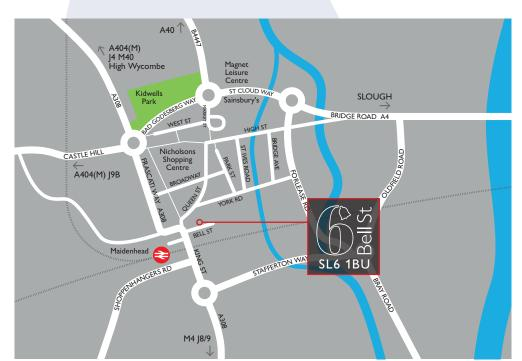
01628 676 001

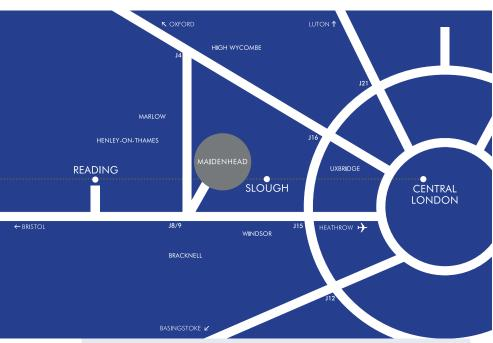
Jennifer Lamb

01628 678188 | 0791 721 7182 jhlamb@lsh.co.uk

Archie Chitty

0118 960 6909 | 07544 801888 achitty@lsh.co.uk





These particulars are provided without any guarantee by the vendor/lessor or agents and do not form part of any contract. Enquiring parties should satisfy themselves as to the correctness of any information or statement made. All measurements are approximate. All figures quoted are exclusive of VAT which may be chargeable. June 2023